SHIRLEY

Interactive

Single Face Low Back

General Specifications

Bench base: is a 7/8" engineered wood assembled frame, multi-groove dowel construction and available in premium veneer or high-pressure laminate finish. 4" high Veneer base and toe assemblies receive 3mm wood edgebanding. 4" high Laminate base and toe assemblies receive 3mm PVC edgebanding. Mobile units have a reinforced base with engineered wood panels for 3" Industrial Casters.

Bench back: is a 42" or 48" high, 2" engineered wood assembly. Available in premium veneer or decorative laminate. Laminate models receive corner guards on back panel edge corners.

Upholstered seat and back: Seat cushion is 3-12" thick, high density upholstery grade foam on a 1/2" thick engineered wood base. Back cushion high density upholstery grade foam tapers from 4-1/2" at the bottom to 2-1/2" at the top and is on a 1/2" thick engineered wood base. Seat cushions are attached to booth base and back with hook and loop fasteners.

Available as a single or double booth. Vinyl and fabric available, can use a combination of both.



																SI	ngle Face I	Low Back
Model Number	Base	Finish	Seat	Seat	Back	D" x W"	Ht.	Wt.	COM	List Price								
				Hgt.					Yd.	Grade 1 COM	Grade 2	Grade 3	Grade 4	Grade 5	Grade 6	Grade 7	Grade 8	Grade 9
										CON						le Face I	.ow Back -	Laminate
SBS-C2442-LL	Wood	Lami-	Uph	18"	Uph	24 x 42	42"	162	3	\$2,926	\$3,013	\$3,079	\$3,158	\$3,244	\$3,326	\$3,413	\$3,505	\$3,595
	Wood	nate	opn	10	opri	ETXIE	12	TOL	0	Ψ2,020	ψ0,010	ψ0,010	ψ0,100	ψ0,211	ψ0,020	ψ0,110	φ0,000	φ0,000
SBS-C2448-LL	Wood	Lami- nate	Uph	18"	Uph	24 x 48	42"	185	3	\$2,979	\$3,068	\$3,134	\$3,219	\$3,303	\$3,392	\$3,484	\$3,577	\$3,674
SBS-C2460-LL	Wood	Lami- nate	Uph	18"	Uph	24 x 60	42"	232	4	\$3,515	\$3,699	\$3,777	\$3,877	\$3,980	\$4,083	\$4,188	\$4,294	\$4,407
														Sing			MOBILE -	Laminate
SBS-C2442-LL-MOB	Wood	Lami- nate	Uph	18"	Uph	24 x 42	42"	162	3	\$3,242	\$3,329	\$3,395	\$3,474	\$3,559	\$3,642	\$3,729	\$3,820	\$3,911
SBS-C2448-LL-MOB	Wood	Lami- nate	Uph	18"	Uph	24 x 48	42"	185	3	\$3,295	\$3,384	\$3,450	\$3,535	\$3,618	\$3,708	\$3,799	\$3,893	\$3,990
SBS-C2460-LL-MOB	Wood	Lami- nate	Uph	18"	Uph	24 x 60	42"	232	4	\$3,831	\$4,015	\$4,093	\$4,193	\$4,296	\$4,398	\$4,504	\$4,610	\$4,723
															S	ingle Fac	e Low Bac	k - Maple
SBS-E2442-LM	Wood	Maple	Uph	18"	Uph	24 x 42	42"	162	3	\$3,365	\$3,470	\$3,543	\$3,638	\$3,732	\$3,829	\$3,931	\$4,033	\$4,140
SBS-E2448-LM	Wood	Maple	Uph	18"	Uph	24 x 48	42"	185	3	\$3,417	\$3,522	\$3,596	\$3,695	\$3,793	\$3,890	\$3,990	\$4,094	\$4,200
SBS-E2460-LM	Wood	Maple	Uph	18"	Uph	24 x 60	42"	232	4	\$4,102	\$4,229	\$4,316	\$4,434	\$4,551	\$4,668	\$4,789	\$4,916	\$5,045
														5	Single Fac	e Low Ba	ack,MOBIL	E - Maple
SBS-E2442-LM-MOB	Wood	Maple	Uph	18"	Uph	24 x 42	42"	162	3	\$3,680	\$3,786	\$3,858	\$3,954	\$4,048	\$4,145	\$4,247	\$4,349	\$4,456
SBS-E2448-LM-MOB	Wood	Maple	Uph	18"	Uph	24 x 48	42"	185	3	\$3,733	\$3,837	\$3,912	\$4,011	\$4,109	\$4,206	\$4,306	\$4,410	\$4,516
SBS-E2460-LM-MOB	Wood	Maple	Uph	18"	Uph	24 x 60	42"	232	4	\$4,417	\$4,545	\$4,632	\$4,750	\$4,867	\$4,984	\$5,105	\$5,232	\$5,360
																Single F	ace Low B	ack - Oak
SBS-E2442-L0	Wood	Oak	Uph	18"	Uph	24 x 42	42"	162	3	\$3,365	\$3,470	\$3,543	\$3,638	\$3,732	\$3,829	\$3,931	\$4,033	\$4,140
SBS-E2448-L0	Wood	Oak	Uph	18"	Uph	24 x 48	42"	185	3	\$3,417	\$3,522	\$3,596	\$3,695	\$3,793	\$3,890	\$3,990	\$4,094	\$4,200
SBS-E2460-L0	Wood	Oak	Uph	18"	Uph	24 x 60	42"	232	4	\$4,102	\$4,229	\$4,316	\$4,434	\$4,551	\$4,668	\$4,789	\$4,916	\$5,045
															Single F	ace Low	Back,MOB	ILE - Oak
SBS-E2442-LO-MOB	Wood	Oak	Uph	18"	Uph	24 x 42	42"	162	3	\$3,680	\$3,786	\$3,858	\$3,954	\$4,048	\$4,145	\$4,247	\$4,349	\$4,456
SBS-E2448-LO-MOB	Wood	Oak	Uph	18"	Uph	24 x 48	42"	185	3	\$3,733	\$3,837	\$3,912	\$4,011	\$4,109	\$4,206	\$4,306	\$4,410	\$4,516
SBS-E2460-LO-MOB	Wood	Oak	Uph	18"	Uph	24 x 60	42"	232	4	\$4,417	\$4,545	\$4,632	\$4,750	\$4,867	\$4,984	\$5,105	\$5,232	\$5,360

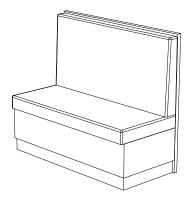
Required to order: Model # including options if applicable

- HPL selection (if applicable)
- PVC selection (if applicable)
- Veneer selection and finish (if applicable)

Fabric selection

Prices and specifications subject to change without notice

www.mtcontract.com • Tel: 231-861-2194



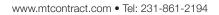
mtcontract

P-SHIRLEY-240114

SHIRLEY Interactive



Model Number	Base	Finish	Seat	Seat	Back	D" x W"	Ht.	Wt.	СОМ	List Price						Sin	gle Face H	ligh Back
	5000	THISH	oout	Hgt.	Duon	5 . 11	n.		Yd.	Grade 1	Grade 2	Grade 3	Grade 4	Grade 5	Grade 6	Grade 7	Grade 8	Grade 9
										COM								
															Sing	e Face Hi	gh Back -	Laminate
SBS-C2442-HL	Wood	Lami- nate	Uph	18"	Uph	24 x 42	48"	207	3	\$3,146	\$3,243	\$3,309	\$3,400	\$3,490	\$3,578	\$3,670	\$3,767	\$3,865
SBS-C2448-HL	Wood	Lami- nate	Uph	18"	Uph	24 x 48	48"	238	3	\$3,198	\$3,297	\$3,366	\$3,459	\$3,549	\$3,640	\$3,734	\$3,830	\$3,931
SBS-C2460-HL	Wood	Lami- nate	Uph	18"	Uph	24 x 60	48"	292	4	\$3,807	\$3,926	\$4,008	\$4,117	\$4,224	\$4,331	\$4,440	\$4,552	\$4,668
														Singl	e Face Hi		MOBILE -	Laminate
SBS-C2442-HL-MOB	Wood	Lami- nate	Uph	18"	Uph	24 x 42	48"	207	3	\$3,462	\$3,558	\$3,625	\$3,716	\$3,806	\$3,894	\$3,986	\$4,083	\$4,180
SBS-C2448-HL-MOB	Wood	Lami- nate	Uph	18"	Uph	24 x 48	48"	238	3	\$3,514	\$3,613	\$3,682	\$3,775	\$3,865	\$3,956	\$4,050	\$4,146	\$4,247
SBS-C2460-HL-MOB	Wood	Lami- nate	Uph	18"	Uph	24 x 60	48"	292	4	\$4,123	\$4,242	\$4,324	\$4,433	\$4,539	\$4,647	\$4,756	\$4,868	\$4,984
																		k - Maple
SBS-E2442-HM	Wood	Maple	Uph	18"	Uph	24 x 42	48"	207	3	\$3,731	\$3,849	\$3,929	\$4,033	\$4,140	\$4,246	\$4,356	\$4,469	\$4,587
SBS-E2448-HM	Wood	Maple	Uph	18"	Uph	24 x 48	48"	238	3	\$3,786	\$3,905	\$3,986	\$4,094	\$4,188	\$4,311	\$4,437	\$4,568	\$4,704
SBS-E2460-HM	Wood	Maple	Uph	18"	Uph	24 x 60	48"	292	4	\$4,468	\$4,605	\$4,705	\$4,830	\$4,956	\$5,087	\$5,217	\$5,355	\$5,497
																	Back, MO	3 - Maple
SBS-E2442-HM-MOB	Wood	Maple	Uph	18"	Uph	24 x 42	48"	207	3	\$4,047	\$4,165	\$4,245	\$4,349	\$4,456	\$4,562	\$4,672	\$4,785	\$4,903
SBS-E2448-HM-MOB	Wood	Maple	Uph	18"	Uph	24 x 48	48"	238	3	\$4,102	\$4,220	\$4,302	\$4,410	\$4,504	\$4,627	\$4,753	\$4,884	\$5,019
SBS-E2460-HM-MOB	Wood	Maple	Uph	18"	Uph	24 x 60	48"	292	4	\$4,784	\$4,920	\$5,020	\$5,146	\$5,272	\$5,403	\$5,533	\$5,671	\$5,813
																		ack - Oak
SBS-E2442-H0	Wood	Oak	Uph	18"	Uph	24 x 42	48"	207	3	\$3,731	\$3,849	\$3,929	\$4,033	\$4,140	\$4,246	\$4,356	\$4,469	\$4,587
SBS-E2448-HO	Wood	Oak	Uph	18"	Uph	24 x 48	48"	238	3	\$3,786	\$3,905	\$3,986	\$4,094	\$4,188	\$4,311	\$4,437	\$4,568	\$4,704
SBS-E2460-HO	Wood	Oak	Uph	18"	Uph	24 x 60	48"	292	4	\$4,468	\$4,605	\$4,705	\$4,830	\$4,956	\$5,087	\$5,217	\$5,355	\$5,497
															Single Fa	ice High B	ack, MOB	ILE - Oak
SBS-E2442-HO-MOB	Wood	Oak	Uph	18"	Uph	24 x 42	48"	207	3	\$4,047	\$4,165	\$4,245	\$4,349	\$4,456	\$4,562	\$4,672	\$4,785	\$4,903
SBS-E2448-HO-MOB	Wood	Oak	Uph	18"	Uph	24 x 48	48"	238	3	\$4,102	\$4,220	\$4,302	\$4,410	\$4,504	\$4,627	\$4,753	\$4,884	\$5,019
SBS-E2460-HO-MOB	Wood	Oak	Uph	18"	Uph	24 x 60	48"	292	4	\$4,784	\$4,920	\$5,020	\$5,146	\$5,272	\$5,403	\$5,533	\$5,671	\$5,813





SHIRLEY Interactive

ible Es

~ ! ~



																Dou	ıble Face I	_ow Back
Model Number	Base	Finish	Seat	Seat Hgt.	Back	D" x W"	Ht.	Wt.	COM Yd.	List Price								
				nyı.					ru.	Grade 1 COM	Grade 2	Grade 3	Grade 4	Grade 5	Grade 6	Grade 7	Grade 8	Grade 9
										JOIM					Doub	le Face Lo	ow Back -	Laminate
SBD-C4642-LL	Wood	Lami-	Uph	18"	Uph	46 x 42	42"	224	6	\$5,408	\$5,575	\$5,693	\$5,846	\$5,997	\$6,152	\$6,309	\$6,470	\$6,635
000 04042-LL	11000	nate	opii	10	opii	40 / 42	42	224	0	ψυ,400	ψ0,010	φυ,υυυ	φ0,040	ψ0,001	ψ0,102	ψ0,000	ψ0,+70	ψ0,000
SBD-C4648-LL	Wood	Lami- nate	Uph	18"	Uph	46 x 48	42"	256	6	\$5,476	\$5,645	\$5,763	\$5,917	\$6,072	\$6,229	\$6,389	\$6,553	\$6,725
SBD-C4660-LL	Wood	Lami- nate	Uph	18"	Uph	46 x 60	42"	320	8	\$6,729	\$6,938	\$7,083	\$7,277	\$7,467	\$7,658	\$7,857	\$8,060	\$8,268
														Doub	le Face L	ow Back,	MOBILE -	Laminate
SBD-C4642-LL-MOB	Wood	Lami- nate	Uph	18"	Uph	46 x 42	42"	224	6	\$5,829	\$5,996	\$6,114	\$6,267	\$6,418	\$6,573	\$6,730	\$6,891	\$7,056
SBD-C4648-LL-MOB	Wood	Lami- nate	Uph	18"	Uph	46 x 48	42"	256	6	\$5,897	\$6,066	\$6,184	\$6,338	\$6,493	\$6,650	\$6,810	\$6,974	\$7,146
SBD-C4660-LL-MOB	Wood	Lami- nate	Uph	18"	Uph	46 x 60	42"	320	8	\$7,150	\$7,359	\$7,504	\$7,698	\$7,888	\$8,079	\$8,278	\$8,482	\$8,689
	Double Face Low Back															k - Maple		
SBD-E4642-LM	Wood	Maple	Uph	18"	Uph	46 x 42	42"	224	6	\$6,140	\$6,333	\$6,468	\$6,640	\$6,814	\$6,989	\$7,170	\$7,356	\$7,548
SBD-E4648-LM	Wood	Maple	Uph	18"	Uph	46 x 48	42"	256	6	\$6,174	\$6,364	\$6,498	\$6,673	\$6,849	\$7,024	\$7,203	\$7,387	\$7,578
SBD-E4660-LM	Wood	Maple	Uph	18"	Uph	46 x 60	42"	320	8	\$7,355	\$7,583	\$7,742	\$7,952	\$8,162	\$8,369	\$8,585	\$8,805	\$9,031
														D	ouble Fac	e Low Ba	ck, MOBIL	.E- Maple
SBD-E4642-LM-MOB	Wood	Maple	Uph	18"	Uph	46 x 42	42"	224	6	\$6,562	\$6,754	\$6,889	\$7,062	\$7,235	\$7,410	\$7,591	\$7,777	\$7,969
SBD-E4648-LM-MOB	Wood	Maple	Uph	18"	Uph	46 x 48	42"	256	6	\$6,595	\$6,785	\$6,919	\$7,094	\$7,270	\$7,445	\$7,624	\$7,808	\$7,999
SBD-E4660-LM-MOB	Wood	Maple	Uph	18"	Uph	46 x 60	42"	320	8	\$7,776	\$8,004	\$8,163	\$8,373	\$8,583	\$8,790	\$9,006	\$9,226	\$9,452
																Double Fa	ace Low B	ack - Oak
SBD-E4642-L0	Wood	Oak	Uph	18"	Uph	46 x 42	42"	224	6	\$6,140	\$6,333	\$6,468	\$6,640	\$6,814	\$6,989	\$7,170	\$7,356	\$7,548
SBD-E4648-L0	Wood	Oak	Uph	18"	Uph	46 x 48	42"	256	6	\$6,174	\$6,364	\$6,498	\$6,673	\$6,849	\$7,024	\$7,203	\$7,387	\$7,578
SBD-E4660-LO	Wood	Oak	Uph	18"	Uph	46 x 60	42"	320	8	\$7,355	\$7,583	\$7,742	\$7,952	\$8,162	\$8,369	\$8,585	\$8,805	\$9,031
															Double Fa	ace Low B	ack, MOB	ILE - Oak
SBD-E4642-LO-MOB	Wood	Oak	Uph	18"	Uph	46 x 42	42"	224	6	\$6,562	\$6,754	\$6,889	\$7,062	\$7,235	\$7,410	\$7,591	\$7,777	\$7,969
SBD-E4648-LO-MOB	Wood	Oak	Uph	18"	Uph	46 x 48	42"	256	6	\$6,595	\$6,785	\$6,919	\$7,094	\$7,270	\$7,445	\$7,624	\$7,808	\$7,999
SBD-E4660-LO-MOB	Wood	Oak	Uph	18"	Uph	46 x 60	42"	320	8	\$7,776	\$8,004	\$8,163	\$8,373	\$8,583	\$8,790	\$9,006	\$9,226	\$9,452

P-SHIRLEY-240114





																Do	uble Face H	igh Back
Model Number	Base	Finish	Seat	Seat Hgt.	Back	D" x W"	Ht.	Wt.	COM Yd.	List Price								
										Grade 1 COM	Grade 2	Grade 3	Grade 4	Grade 5	Grade 6	Grade 7	Grade 8	Grade 9
															Doubl		ligh Back - I	
SBD-C4642-HL	Wood	Lami- nate	Uph	18"	Uph	46 x 42	48"	269	6	\$5,628	\$5,802	\$5,926	\$6,085	\$6,243	\$6,403	\$6,567	\$6,732	\$6,908
SBD-C4648-HL	Wood	Lami- nate	Uph	18"	Uph	46 x 48	48"	309	6	\$5,695	\$5,869	\$5,995	\$6,156	\$6,319	\$6,479	\$6,644	\$6,814	\$6,989
SBD-C4660-HL	Wood	Lami- nate	Uph	18"	Uph	46 x 60	48"	380	8	\$6,876	\$7,091	\$7,236	\$7,433	\$7,629	\$7,826	\$8,030	\$8,236	\$8,454
														Doubl	e Face Hi	gh Back,	MOBILE - I	
SBD-C4642-HL-MOB	Wood	Lami- nate	Uph	18"	Uph	46 x 42	48"	269	6	\$6,049	\$6,223	\$6,347	\$6,506	\$6,664	\$6,824	\$6,988	\$7,153	\$7,329
SBD-C4648-HL-MOB	Wood	Lami- nate	Uph	18"	Uph	46 x 48	48"	309	6	\$6,116	\$6,290	\$6,416	\$6,577	\$6,740	\$6,900	\$7,065	\$7,235	\$7,410
SBD-C4660-HL-MOB	Wood	Lami- nate	Uph	18"	Uph	46 x 60	48"	380	8	\$7,297	\$7,512	\$7,657	\$7,854	\$8,050	\$8,247	\$8,451	\$8,657	\$8,875
															Doi			k - Maple
SBD-E4642-HM	Wood	Maple	Uph	18"	Uph	46 x 42	48"	269	6									
SBD-E4648-HM	Wood	Maple	Uph	18"	Uph	46 x 48	48"	309	6	\$6,430	\$6,629	\$6,768	\$6,948	\$7,134	\$7,313	\$7,499	\$7,694	\$7,890
SBD-E4660-HM	Wood	Maple	Uph	18"	Uph	46 x 60	48"	380	8	\$7,610	\$7,845	\$8,011	\$8,229	\$8,443	\$8,662	\$8,885	\$9,116	\$9,353
														Doι	uble Face	High Ba	ick, MOBILE	E - Maple
SBD-E4642-HM-MOB	Wood	Maple	Uph	18"	Uph	46 x 42	48"	269	6	\$6,785	\$6,982	\$7,117	\$7,299	\$7,480	\$7,662	\$7,847	\$8,037	\$8,233
SBD-E4648-HM-MOB	Wood	Maple	Uph	18"	Uph	46 x 48	48"	309	6	\$6,851	\$7,050	\$7,189	\$7,369	\$7,555	\$7,734	\$7,920	\$8,115	\$8,311
SBD-E4660-HM-MOB	Wood	Maple	Uph	18"	Uph	46 x 60	48"	380	8	\$8,031	\$8,266	\$8,432	\$8,650	\$8,864	\$9,083	\$9,306	\$9,537	\$9,774
																Double F	ace High Ba	ack - Oak
SBD-E4642-H0	Wood	Oak	Uph	18"	Uph	46 x 42	48"	269	6	\$6,364	\$6,560	\$6,696	\$6,878	\$7,059	\$7,240	\$7,426	\$7,616	\$7,812
SBD-E4648-H0	Wood	Oak	Uph	18"	Uph	46 x 48	48"	309	6	\$6,430	\$6,629	\$6,768	\$6,948	\$7,134	\$7,313	\$7,499	\$7,694	\$7,890
SBD-E4660-HO	Wood	Oak	Uph	18"	Uph	46 x 60	48"	380	8	\$7,610	\$7,845	\$8,011	\$8,229	\$8,443	\$8,662	\$8,885	\$9,116	\$9,353
														D	ouble Fa	ce High	Back, MOBI	LE - Oak
SBD-E4642-HO-MOB	Wood	Maple	Uph	18"	Uph	46 x 42	48"	269	6	\$6,785	\$6,982	\$7,117	\$7,299	\$7,480	\$7,662	\$7,847	\$8,037	\$8,233
SBD-E4648-HO-MOB	Wood	Maple	Uph	18"	Uph	46 x 48	48"	309	6	\$6,851	\$7,050	\$7,189	\$7,369	\$7,555	\$7,734	\$7,920	\$8,115	\$8,311
SBD-E4660-HO-MOB	Wood	Maple	Uph	18"	Uph	46 x 60	48"	380	8	\$8,031	\$8,266	\$8,432	\$8,650	\$8,864	\$9,083	\$9,306	\$9,537	\$9,774

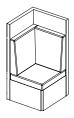








															(Corner Sir	ngle Face I	_ow Back
Model Number	Base	Finish	Seat	Seat	Back	D" x W"	Ht.	Wt.	COM	List Price								
				Hgt.					Yd.	Grade 1 COM	Grade 2	Grade 3	Grade 4	Grade 5	Grade 6	Grade 7	Grade 8	Grade 9
														Co	orner Sing	le Face L	ow Back -	Laminate
SBC-C2424-LL	Wood	Lami- nate	Uph	18"	Uph	24 x 42	42"	162	3	\$3,223	\$3,357	\$3,506	\$3,644	\$3,796	\$3,955	\$4,120	\$4,293	\$4,472
													C				MOBILE -	Laminate
SBC-C2424-LL-MOB	Wood	Lami- nate	Uph	18"	Uph	24 x 42	42"	162	3	\$3,538	\$3,673	\$3,822	\$3,959	\$4,112	\$4,271	\$4,436	\$4,609	\$4,788
															Corner S		e Low Bac	k - Maple
SBC-C2424-LM	Wood	Maple	Uph	18"	Uph	24 x 42	42"	162	3	\$3,705	\$3,859	\$4,030	\$4,189	\$4,364	\$4,547	\$4,736	\$4,935	\$5,140
														Corner S			ck, MOBIL	E - Maple
SBC-C2424-LM-MOB	Wood	Maple	Uph	18"	Uph	24 x 42	42"	162	3	\$4,020	\$4,207	\$4,346	\$4,505	\$4,679	\$4,863	\$5,052	\$5,251	\$5,456
															Corner		ace Low B	ack - Oak
SBC-E2424-L0	Wood	Oak	Uph	18"	Uph	24 x 42	42"	162	3	\$3,705	\$3,859	\$4,030	\$4,189	\$4,364	\$4,547	\$4,736	\$4,935	\$5,140
														Corne		ace Low I	Back,MOB	ILE - Oak
SBC-E2424-LO-MOB	Wood	Oak	Uph	18"	Uph	24 x 42	42"	162	3	\$4,020	\$4,207	\$4,346	\$4,505	\$4,679	\$4,863	\$5,052	\$5,251	\$5,456



															C	orner Sin	gle Face H	igh Back
Model Number	Base	Finish	Seat	Seat Hgt.	Back	D" x W"	Ht.	Wt.	COM Yd.	List Price								
										Grade 1 COM	Grade 2	Grade 3	Grade 4	Grade 5	Grade 6	Grade 7	Grade 8	Grade 9
														Co		e Face H		Laminate
SBC-C2424-HL	Wood	Lami- nate	Uph	18"	Uph	24 x 42	48"	162	3	\$3,279	\$3,416	\$3,559	\$3,736	\$3,846	\$4,007	\$4,174	\$4,349	\$4,531
													Co			gh Bacik	,MOBILE -	Laminate
SBC-C2424-HL-MOB	Wood	Lami- nate	Uph	18"	Uph	24 x 42	48"	162	3	\$3,595	\$3,732	\$3,875	\$4,052	\$4,162	\$4,323	\$4,490	\$4,665	\$4,847
															Corner Si			k - Maple
SBC-C2424-HM	Wood	Maple	Uph	18"	Uph	24 x 42	48"	162	3	\$3,770	\$3,927	\$4,092	\$4,295	\$4,420	\$4,606	\$4,798	\$4,999	\$5,209
														Corner S	ingle Face	e High Ba	ack,MOBIL	E - Maple
SBC-C2424-HM-MOB	Wood	Maple	Uph	18"	Uph	24 x 42	48"	162	3	\$4,086	\$4,243	\$4,408	\$4,611	\$4,736	\$5,027	\$5,114	\$5,315	\$5,525
															Corner	Single Fa	ce High Ba	ack - Oak
SBC-E2424-HO	Wood	Oak	Uph	18"	Uph	24 x 42	48"	162	3	\$3,770	\$3,927	\$4,092	\$4,295	\$4,420	\$4,606	\$4,798	\$4,999	\$5,209
						_	_			_				Corner	Single Fa	ce High	Back,MOB	ILE - Oak
SBC-E2424-HO-MOB	Wood	Oak	Uph	18"	Uph	24 x 42	48"	162	3	\$4,086	\$4,243	\$4,408	\$4,611	\$4,736	\$5,027	\$5,114	\$5,315	\$5,525

P-SHIRLEY-240114

Prices and specifications subject to change without notice

www.mtcontract.com • Tel: 231-861-2194





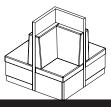
Interactive

 Required to order: Model # including options if applicable
 HPL selection (if applicable)

 • PVC selection (if applicable)
 Veneer selection and finish (if applicable)

 • Fabric selection
 Fabric selection

															С	orner Do	uble Face I	Low Back
Model Number	Base	Finish	Seat	Seat	Back	D" x W"	Ht.	Wt.	COM	List Price								
				Hgt.					Yd.	Grade 1 COM	Grade 2	Grade 3	Grade 4	Grade 5	Grade 6	Grade 7	Grade 8	Grade 9
														Со	rner Doub			Laminate
SBCD-C4646-LL	Wood	Lami- nate	Uph	18"	Uph	24 x 42	42"	162	3	\$5,968	\$6,217	\$6,492	\$6,748	\$7,030	\$7,325	\$7,631	\$7,950	\$8,282
													Co	rner Dout			,MOBILE -	Laminate
SBCD-C4646-LL-MOB	Wood	Lami- nate	Uph	18"	Uph	24 x 42	42"	162	3	\$6,389	\$6,638	\$6,913	\$7,169	\$7,451	\$7,746	\$8,052	\$8,371	\$8,703
															Corner Do	ouble Fac	e Low Bac	k - Maple
SBCD-C4646-LM	Wood	Maple	Uph	18"	Uph	24 x 42	42"	162	3	\$6,860	\$7,147	\$7,463	\$7,757	\$8,080	\$8,420	\$8,771	\$9,139	\$9,519
														Corner D	ouble Fac	e Low Ba	ack,MOBIL	E - Maple
SBCD-C4646-LM-MOB	Wood	Maple	Uph	18"	Uph	24 x 42	42"	162	3	\$7,282	\$7,568	\$7,884	\$8,178	\$8,502	\$8,842	\$9,192	\$9,560	\$9,940
															Corner [Double F	ace Low B	ack - Oak
SBCD-E4646-L0	Wood	Oak	Uph	18"	Uph	24 x 42	42"	162	3	\$6,860	\$7,147	\$7,463	\$7,757	\$8,080	\$8,420	\$8,771	\$9,139	\$9,519
														Corner	Double F	ace Low	Back,MOB	ILE - Oak
SBCD-E4646-LO-MOB	Wood	Oak	Uph	18"	Uph	24 x 42	42"	162	3	\$7,282	\$7,568	\$7,884	\$8,178	\$8,502	\$8,842	\$9,192	\$9,560	\$9,940



																	ble Face H	Ign Back
Model Number	Base	Finish	Seat	Seat Hgt.	Back	D" x W"	Ht.	Wt.	COM Yd.	List Price Grade 1 COM	Grade 2	Grade 3	Grade 4	Grade 5	Grade 6	Grade 7	Grade 8	Grade 9
														Corr	ner Double			
SBCD-C4646-HL	Wood	Lami- nate	Uph	18"	Uph	24 x 42	48"	162	3	\$6,073	\$6,327	\$6,592	\$6,919	\$7,122	\$7,420	\$7,730	\$8,053	\$8,391
													Cor	ner Doubl	le Face Hi	gh Back,	MOBILE - I	Laminate
SBCD-C4646-HL-MOB	Wood	Lami- nate	Uph	18"	Uph	24 x 42	48"	162	3	\$6,494	\$6,748	\$7,013	\$7,340	\$7,543	\$7,842	\$8,151	\$8,474	\$8,812
															Corner Do			< - Maple
SBCD-C4646-HM	Wood	Maple	Uph	18"	Uph	24 x 42	48"	162	3	\$6,982	\$7,272	\$7,578	\$7,954	\$8,186	\$8,529	\$8,886	\$9,258	\$9,646
														Corner Do	ouble Fac	e High Ba	ck,MOBILE	E - Maple
SBCD-C4646-HM-MOB	Wood	Maple	Uph	18"	Uph	24 x 42	48"	162	3	\$7,403	\$7,693	\$7,999	\$8,375	\$8,607	\$8,950	\$9,307	\$9,679	\$10,067
															Corner D	ouble Fa	ce High Ba	ack - Oak
SBCD-E4646-HO	Wood	Oak	Uph	18"	Uph	24 x 42	48"	162	3	\$6,982	\$7,272	\$7,578	\$7,954	\$8,186	\$8,529	\$8,886	\$9,258	\$9,646
														Corner D			Back,MOBI	ILE - Oak
SBCD-E4646-HO-MOB	Wood	Oak	Uph	18"	Uph	24 x 42	48"	162	3	\$7,403	\$7,693	\$7,999	\$8,375	\$8,607	\$8,950	\$9,307	\$9,679	\$10,067
											Set U	p Charge	s and Up	charges	for Non-S	tandard a	nd Custom	Finishes
Model Number		[Descriptio	n														List Price
Ion-Standard PVC		ι	Jpcharge,	per color,	per order,	for non-stand	ard PVC											\$911
Custom Finish		ι	Jpcharge 1	for custon	n stain finis	sh												\$640
Non-Standard Stain		ι	Jpcharge 1	for non-st	andard sta	ins already ma	atched											\$283
Sprayon Finish		ι	Jpcharge,	per color,	per order,	for Sprayon fi	nish											\$329

Prices and specifications subject to change without notice

www.mtcontract.com • Tel: 231-861-2194



P-SHIRLEY-240114