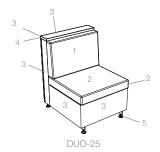
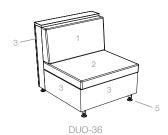
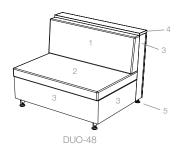
DUO LOUNGE FINISH DESIGNATOR

Typical Surface Designations













*COM Yardage:

DUO-25 Back 1 yd, Seat 1 yd DUO-36 Back 1.25 yd, Seat 1.25 yd DUO-48 Back 1.5 yd, Seat 1.5 yd

DUO-L35 Back 1.25 yd, Seat 1.25 yd DUO-R35 Back 1.25 yd, Seat 1.25 yd DUO-RL45 Back 1.5 yd, Seat 1.5 yd DUO-60 Back 2 yd, Seat 2 yd

Job:

Model Number:

Finish Schedule:

1 Back Fabric:

2 Seat Fabric:

3 Base Laminate or Wood Veneer:

4 PVC Edge:

5 Leg Powder Coat:

*COM yardage is based on single material. For multiple selections divide number of colors by total faces and factor up by 20%.



duolounge-finishdesignator-190327

892 Industrial Park Drive Shelby, MI 49455 P: 231.861.2194 | F: 231.861.6678 www.mtcontract.com sales@mediatechnologies.com

