11 SERIES BENCHMARK Shelving



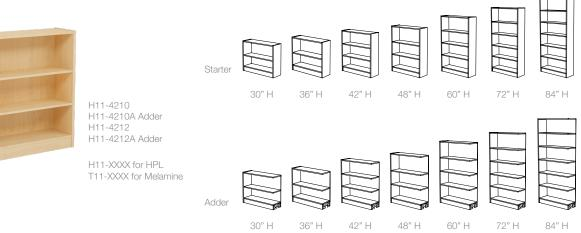
H11-4224

24"D x 37"W x 42"H

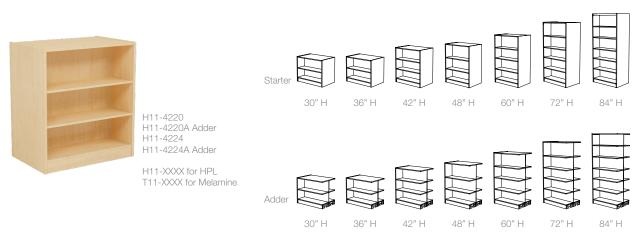


11 SERIES BENCHMARK STATEMENT OF LINE

Benchmark Single Faced Units



Benchmark Double Faced Units



Examples of Benchmark Units



Single Faced

Double faced

Single Faced

Single Faced Picture Book

Double Faced Picture Book

(4) H11-12SH-MAG Magazine Shelves*

(4) H11-12SH-MAG Magazine Shelves* Magazine Shelves*

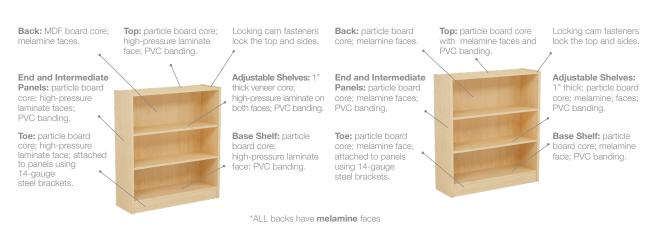
*Magazine Shelves are sold and added separately.



11 SERIES BENCHMARK CONSTRUCTION

High-Pressure Laminate Surfaces*

Melamine Surfaces



- · Benchmark shelving is available in high-pressure laminate and melamine faces.
- High-pressure laminate models receive veneer core shelves. Melamine models receive particle board shelves.
- Standard Benchmark units are available with flat wood, flat steel, wood picture book or steel picture book shelves.
- Steel shelves are available for all Benchmark shelving. For steel shelves, add "SB" to the model number prefix. (SBH11-4212 or SBT11-4212)
- Magazine shelves (wood and steel) are available separately.
- Benchmark shelving is available in starter-adder configuration.
- Mobile Benchmark shelving units available for 42"H and 48"H double-faced units.



Adder

Starter

11 Series Additional Options

HPL Options

- H11-10SH 10"D X 35"W HPL Shelf
- H11-12SH 12"D X 35"W HPL Shelf
- H11-12SH-MAG 12"D X 35"W HPL Magazine Shelf
- H11-12SH-PB 12"D X 35"W HPL Picture Book Shelf
- H11-12SH-PB-DIV PB Divider only

TFL Options

- T11-10SH 10"D X 35"W TFL Shelf
- T11-12SH 12"D X 35"W TFL Shelf
- T11-12SH-MAG 12"D X 35"W TFL Magazine Shelf

Steel Options

- SB321-08SH
- SB321-10SH
- SB321-12SH
- SB321-14SH
- S21-12SH-MAG
- S321-12SH-PB
- S321-12SH-PB-DIV
- S321-12SH-BB •
- 21-BS10

- 10"D x 35"W Steel Bookcase Shelf
- 14"D x 35"W Steel Bookcase Shelf
- 12" x 35"W Steel Magazine Shelf
- Steel Picture Book Shelf
- Steel Picture Book Divider
 - Steel Browser Bins Shelf
 - 10"L x 4"H Sliding Book Support for Steel Shelves



- 8"D x 35"W Steel Bookcase Shelf
- 12"D x 35"W Steel Bookcase Shelf

11 SERIES BENCHMARK OPTIONS



*Magazine Shelves are sold and added separately. See below.

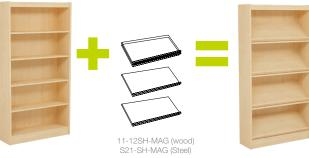


SBH11-4212 Steel Shelves



H11-4224 + (4) H11-12SH-MAG Magazine Shelves*

How to Order a Bookcase with Magazine Shelves



- 1. Order your Bookcase.
- 2. Order the Number of Magazine Shelves you need.
- 3. Arrange and Space your Bookcase Shelves and Install your Magazine Shelves (you may need to remove a shelf).

Bookcase

Mobile Unit Construction



Mobile toe assembly:

A steel chassis is fit to the inside of the wood toe frame of the assembly. Casters are bolted to the chassis with 1/4"-20 bolts and nylon insert lock nuts and the entire assembly is attached to the end panel. The steel chassis provides formed flanges under the toe and end panels for extra support. Casters are 2" diameter, non-locking. The mobile bookcase sits 1/2" off the floor.

Bookcase with Magazine Shelves

Mobile Standard Units: 42"H, 48"H Mobile Picture Book Display Units: 42"H, 48"H * Applies to Double Faced Units only. * Maximum load capacity 800lbs.

To Order Finishes

Select Finishes

- Select Top, End Panel, Shelf and Toe HPL or Melamine
- Select Back Melamine
- Select PVC Edges
- Select Powder Coat (for steel shelves only)

Finishes can be found at: mediatechnologies.com/resources/finishes



892 Industrial Park Drive Shelby, MI 49455 P: 231.861.2194 | F: 231.861.6678 www.mtcontract.com sales@mediatechnologies.com 11-Series-Benchmark_cs_220916

